

ENHANCING BUSINESS PERFORMANCE

WITH ELEVATED CAPABILITIES



MONOCHROME LASER PRINTERS



Designed for Reliability & Efficiency

Brother's range of monochrome laser printers help you to drive greater productivity for your enterprise.

ENHANCED EFFICIENCY for seamless, productive workflows



FAST PRINT SPEEDS

Tackle ad-hoc print jobs easily with a print speed of up to **48 ppm** (A4/LTR) and an impressive First Print Out Time of **under 6.7 seconds**.

RELIABILITY that maximises print performance



HIGH PRINT VOLUME

Maximise performance with high paper input capacities of up to **1,040 sheets** and save time on reloading.



ROBUST SECURITY

Features such as **Secure Function Lock** and **Secure Print** safeguard print jobs and other functions against unauthorised user access.

COST-SAVING with high-yield printing & scanning



HIGH-YIELD TONER CARTRIDGES

Each toner cartridge supports more than **18,000** pages*I worth of prints, reducing overall printing costs and maintenance downtime.



AUTO DUPLEX PRINT

Utilises **double-sided printing**, saving on total operating costs.

^{*}I In accordance with ISO/IEC 19752.



Corporate Solutions

BRADMIN centralising information for easier management at **no cost**

Oversee your network-connected Brother devices through an easily accessible centralised platform with the **BRAdmin Professional 4 Application**.



Experience greater visibility and management of your machines.



Easily configure printer settings for enhanced access security and device protection.



Save time and money through automation features and zero-cost printer management software.

SECURITY FEATURES secure important data and documents

Protect your data efficiently with a multitude of security features.

SECURE PRINT

Safeguard important documents by restricting print access to classified/important documents with a unique PIN code by any user.

SETTING LOCK

Prevents printer settings from being altered without entering the right password.

SECURE PRINT+

Protect and print important confidential business documents securely by making sure the user is present to retrieve documents via a unique PIN code or NFC card.

CLOUD SECURE PRINT

Allows for secure and remote printing without the need to connect to a corporate network.



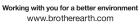


		HL-L5210DN
Description		Automatic 2-sided Monochrome Laser Printer with Network Connectivity
KEY FUNCTIONS		Print only
Print Speed (A4/Letter)		Up to 48/50 ppm (Quiet Mode: Up to 25/26 ppm)
Print Resolution		Up to 1200 x 1200 dpi
First Print Out Time (Ready)		Less than 6.7 secs
2-sided Feature		Automatic Duplex Printing
Print Language (Emulation)		PCL6, BR-Script3, IBM Proprinter XL, Epson FX-850, PDF Version 1.7, XPS Version 1.0
CONNECTIVITY / NETWORKING		
Interface		USB 2.0, Gigabit Ethernet (10Base-T/100Base-TX/1000Base-T)
Mobile Solutions		AirPrint, Mopria, Brother Mobile Connect
Desktop Solutions		Brother iPrint&Scan
PAPER HANDLING		
Input Tray (Standard)		250 sheets
Multi-Purpose Tray / Manual Slot		100 sheets
Output Tray (Face Down)		150 sheets
Optional Input Paper Tray		250 sheets (LT-5505) or 520 sheets (LT-6505) x 2 pcs (Max. 1,040 sheets)
Media Weights*1		Standard Tray: 60 to 163 g/m² (16 to 43 lb) Multi-Purpose Tray: 60 to 230g/m² (16 to 60 lb)
Media Size (Standard Tray)		A4, Letter, B5 (JIS), A5, A5 (Long Edge), A6, Executive, Legal, Mexico Legal, India Legal, A4 (Short)/270 mm, Folio, 16K
OTHERS		
Processor Speed		Main: Cortex-A53, 1.2GHz Dual Core Sub: ARM946 150MHz
Memory		ASA: 1 GB GULF: 512 MB KOR: 512 MB TWN: 512 MB IND: 1 GB
Display		16 characters x 1 line
OS Compatibility		Windows: Win10 Server 2012 / 2012R2 / 2016 / 2019 Linux: CUPS, LPD/LPRng (x86/x64 environment)
Utilities & Solutions		BRAdmin LIGHT, BRAdmin Professional 4
Security Features		Secure Function Lock, Secure Print, Setting Lock
Power Consumption (Printing/Sleep)*2		Printing Average: Approx. 670 W (TWN: 680 W) Sleep Mode Average: Approx. 5.5 W (TWN: 5.3 W)
Power Source		220 - 240 V (TWN: 110 - 120 V) AC 50/60 Hz 5.3 A (TWN: AC 50/60 Hz 10.6 A)
Noise Level (Printing)*3		LpAm = 54.0 dB(A)
SUPPLIES		
Standard-Yield Toner (*Toner name)*4	Approx. 3,000 pages	TN-3608
High-Yield Toner (*Toner name)*4	Approx. 6,000 pages	TN-3608XL
Super High-Yield Toner (*Toner name)*4	Approx. 11,000 pages	TN-3608XXL
Ultra High-Yield Toner (*Toner name) ^{*4}	Approx. 18,000 pages	TN-3618
Drum	Approx. 45,000 pages (1 page/job)	DR-3608
	Approx. 75,000 pages (3 pages/job)	
DIMENSIONS AND WEIGHT		
Dimensions (W x D x H)		373 x 388 x 257 mm

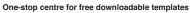
 $^{^{*1}}$ Half speed and straight paper output with more than 105 g/m 2 (28 lb).

Weight w/o Carton & Toner/Drum







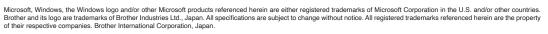




9.5 kg

Brother strongly recommends the use of genuine Brother consumable products only. Benefits include better quality print, greater yields per consumable, protection of your machine from damages and achievement of optimum performance. As a precaution, please note that your machine warranty may not cover any damages arising from the use of non-genuine consumables.







Measured when the machine is connected with the same network connection as the ENERGY STAR Ver. 3.1 test method.
In accordance with ISO7779.
In accordance with ISO/IEC 19752.